White Label Client Report (Demo)



WHITE LABELED COVER PAGES AND CUSTOMIZED TEXT

This is an example of a Cover Page. Use your logo, images and text to create an amazing presentation for your clients. Design custom cover pages for a special branded report that you can template for all your clients or customize just for one specific report.

Between sub-report sections use our custom text editor for messages to recipients about the report content, your progress and other aspects of marketing that you need to communicate with them.

SCHEDULE PDF REPORTS

Automatically send marketing white label PDF reports to clients and management containing easy to read and visually impressive charts, graphs and tables that highlight the online trends and search metrics you want to share.

Branded reports can be personalized with a custom cover page, text boxes and multiple sub-reports including rank tracking reports, domain and competitor analysis, search traffic analytics, marketing KPI analysis, PPC reports, Social analytics, call tracking metrics, backlink analysis, email marketing analytics reports, and an assortment of colorful graphs and widgets all in one white label marketing report. Convenient drag and drop interface makes it easy to rearrange report sections.

Schedule PDF reports to be sent to multiple email addresses weekly, monthly or quarterly on specific days that you choose, and pause reports as needed.

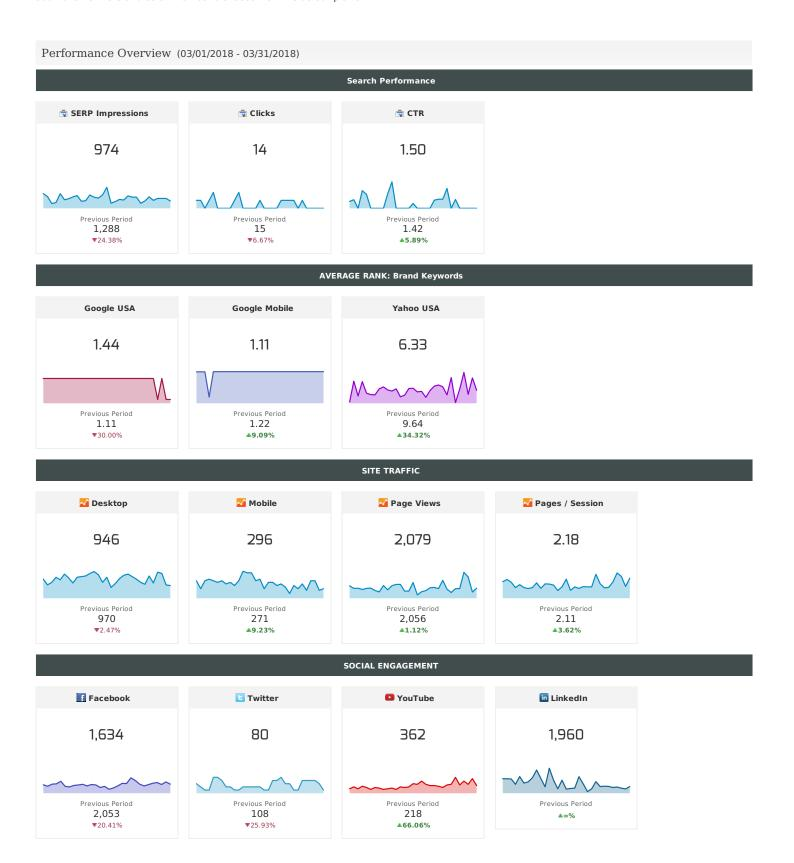
If you want to repeat the same format for all or most of your reports, simply customize your account default settings and save the sub-report layout for future use. If you're not sure which reports to share, you can browse through and select a PDF Template and modify as needed.

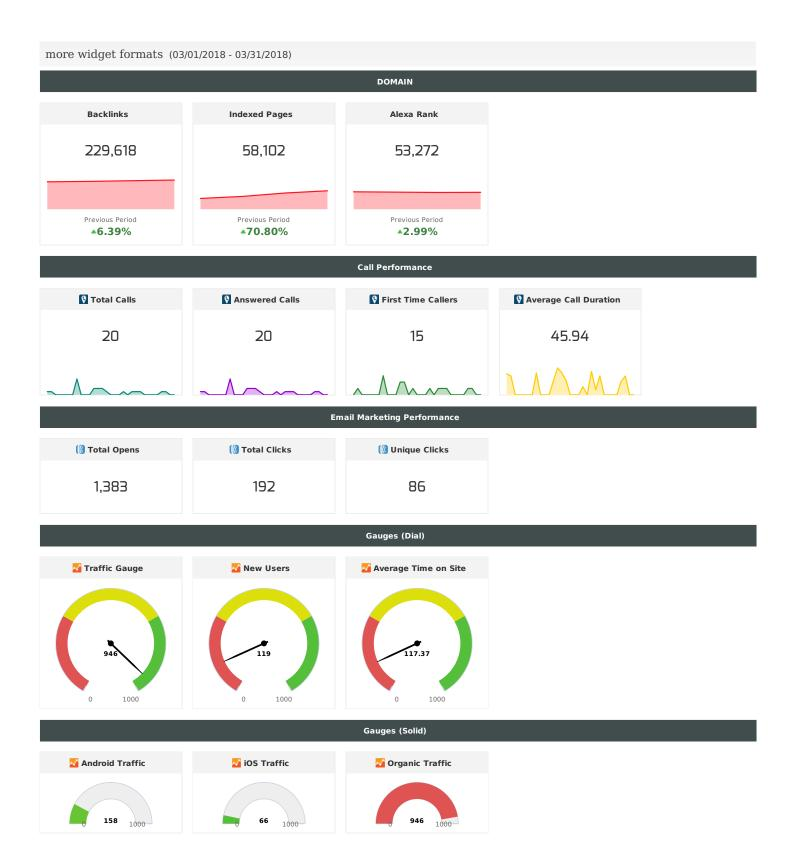
To learn more about our branded and scheduled PDF reports, please access this documentation:

Setting Up White Label PDF Reports Create White Label Report Cover Page Create White Label PDF Report from Template SEO & Marketing Report PDF System Templates

Overview

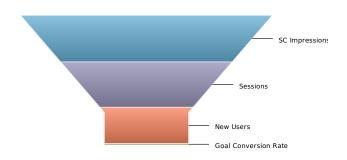
In this PDF report, we've provided you with a sampling of report and graph formats available. You'll find a wide variety of marketing data sources and additional formats and color themes to choose from inside our platform.

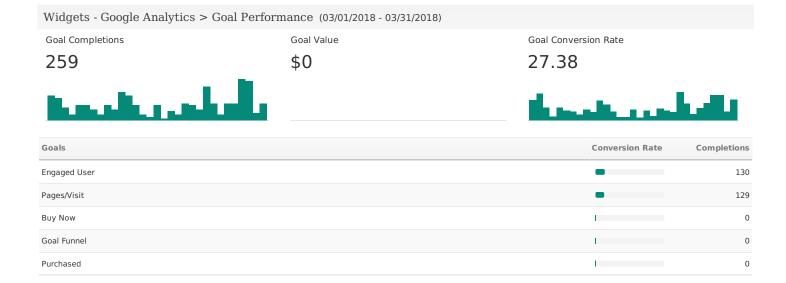




Marketing Funnel (03/01/2018 - 03/31/2018)

MARKETING FUNNEL

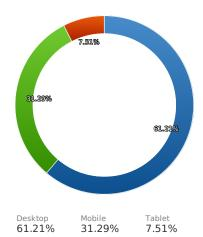




Top Devices (03/01/2018 - 03/31/2018)

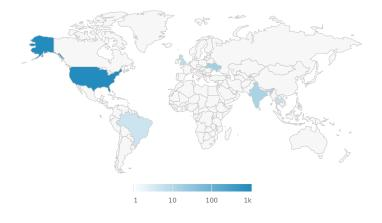
TOP DEVICES

Sessions by device



Top Countries (03/01/2018 - 03/31/2018)

TOP COUNTRIES



	Country	Impressions	%
	United States	868	89.12%
	Ukraine	17	1.75%
	India	13	1.33%
	United Kingdom	8	0.82%
	Thailand	6	0.62%
	Netherlands	5	0.51%
	Brazil	5	0.51%
-	Other	52	5.34%
	Total	974	

BRAND VISIBILITY

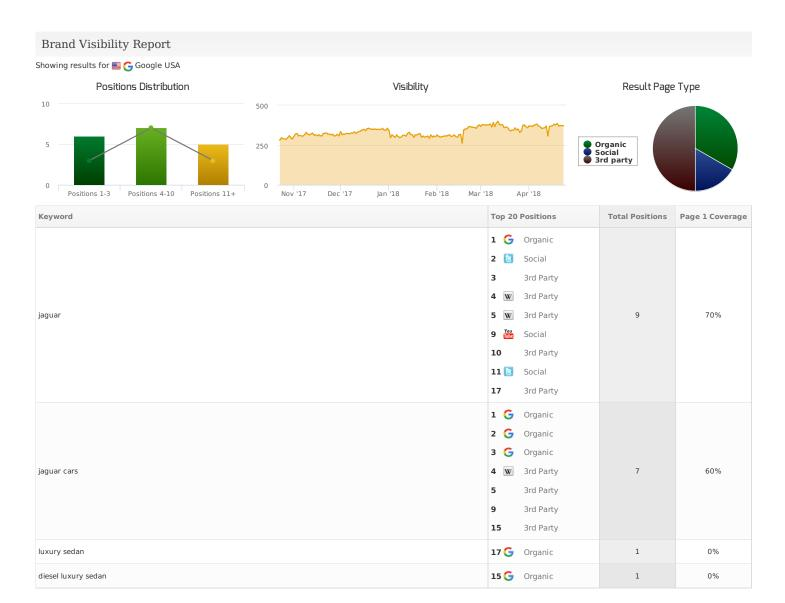
This Brand Visibility report provides daily rank position for brand-related pages that are ranking in the top 20 search engine results.

Positions Distribution chart provides the total number of times any of your brand pages ranked in the top 20 on the day of the report.

The Visibility Graph displays the trend of the brand's visibility across all search engines tracked in the campaign over time.

The **Results Page Type pie chart** provides a graphic representation of the number of the brand top 20 search results by type - Organic, Maps, Social, Apps, Directory and 3rd party sites. You can hover over any section in the pie chart to view the number of positions for that page type.

In the **Top 20 Positions** column, if the brand ranks for the associated keyword in the top 20 SERP results, you'll find the Rank and type of brand page along with a logo icon, if available. If an icon does not display for the page type, you can hover over the area between rank and third party to reveal the URL.



SEO (03/01/2018 - 03/31/2018) **KEYWORD PERFORMANCE** Keyword Change **Keyword Positions** Gain & Loss Daily 20 🛦 21 • 1st 43 -32 • Positions Went up Went Overall 28 🔺 Weekly 23 • 2nd 17 3 . Position 1-3 Position 4-10 Went up Went Positions Overall Position 11-20 Position 50+ Monthly 33 🔺 34 • 3rd 12 2 🔺 Not Ranked Went up Positions Overall Went

109

Positions

1

Overall

Top 10

Keyword Performance

6 🔺

Went up

66 •

Went

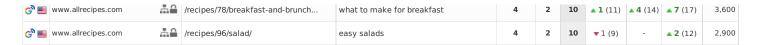
In these Keyword Rankings reports, the following icons represent the appearance of special features in Google Organic and Mobile search results:

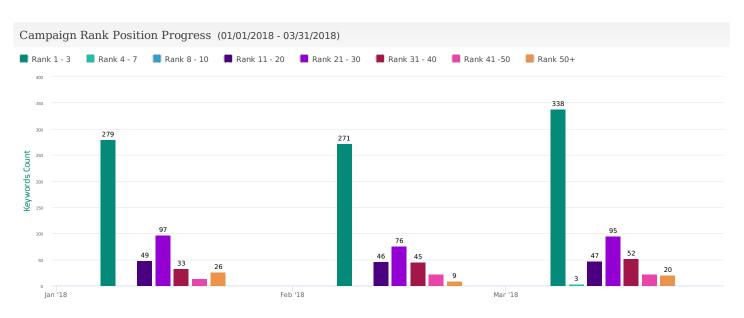
AMP
Breadcrumbs
Carousel
Featured Snippet
HTTPS
Image Thumbnail
Cocal Result
Mobile Friendly

Overall

■ News Result
Phone
Rating
Search Box
Sitelinks
■ Structured Snippets
O Video Thumbnail

Rank > Dashboard (03/31/2018) 💣 🔤 Google Mobile (google.com) | allrecipes.com Best SE URL Baseline Daily Weekly Monthly Vol. **Landing Page** Kevword Rank Rank www.allrecipes.com 1 22,200 /recipe/12873/lemon-pepper-pasta... seafood recipes 1 **3** (4) 💣 📕 www.allrecipes.com /recipes/84/healthy-recipes/?pag... healthy recipes 1 1 1 **1** (2) 246,000 www.allrecipes.com /recipes/87/everyday-cooking/veg... 1 1 1 **10** (11) ▲ 10 (11) 165.000 vegetarian recipes 8,100 💣 🔤 www.allrecipes.com ☐ /recipe/87845/manicotti-italian-... italian food recipes 1 **3** (4) www.allrecipes.com /recipes/362/desserts/cookies/ cookie recipes 1 1 1 **1**(2) **2** (3) **1**(2) 165,000 www.allrecipes.com ☐ /recipe/10813/best-chocolate-chi... 1,300 best chocolate chip cookies recipe 1 1 1 www.allrecipes.com ♣₩ /recipes/79/desserts/ dessert recipes 1 1 1 165,000 △ /recipe/230528/new-years-eve-chi... 880 www.allrecipes.com new years eve recipes 3 1 1 **8** (9) ▲ 6 (7) dish.allrecipes.com /10-recipes-grandma-proud-can-ma... grandma's favorite comfort food recipes 1 1 1 0 www.allrecipes.com /recipes/156/bread/ bread recipes 1 1 2 **3** (5) **5** (7) 90.500 www.allrecipes.com ☐ /recipe/12682/apple-pie-by-grand... 2 14,800 best apple pie recipe 1 1 www.allrecipes.com /recipes/253/everyday-cooking/sl... crock pot recipes 1 1 2 **10** (12) **6** (8) 301,000 a /recipe/14685/slow-cooker-beef-s... 💣 🔤 www.allrecipes.com stew recipes 1 1 2 **1** (3) 22.200 www.allrecipes.com ♣️ऻऻऻऻॗॣॗॗॣॗॗॣऻॗॗॣॗॗॣॗऻॗॣॗॗॣॗॗॗॗॗॣॗॗॣॗॴ 2 40 1 grandma's banana nut bread www.allrecipes.com ☐ /recipe/236609/honey-garlic-slow... slow cooker recipes 1 1 3 **2** (5) 301,000 ______ /recipes/16369/soups-stews-and-c... 2 165.000 www.allrecipes.com soup recipes 1 3 **1** (4) **4** (7) /recipes/695/world-cuisine/asian... 3 22,200 www.allrecipes.com chinese food recipes 1 1 **4** (7) **1** (4) **▲ 6** (9) www.allrecipes.com 計画●回★ /recipe/17981/one-bowl-chocolate... chocolate cake recipe 1 3 **3** (6) 301,000 ##### /recipe/219165/chef-johns-easy-a... www.allrecipes.com how to make apple pie 3 1 4 22 200 💣 📕 www.allrecipes.com #IDA /recipes/96/salad/ 1 14,800 salad ideas **1** (5) 💣 🔤 www.allrecipes.com #⊡≙ /recipes/76/appetizers-and-snack... appetizer ideas 4 1 6 **2** (8) 12,100



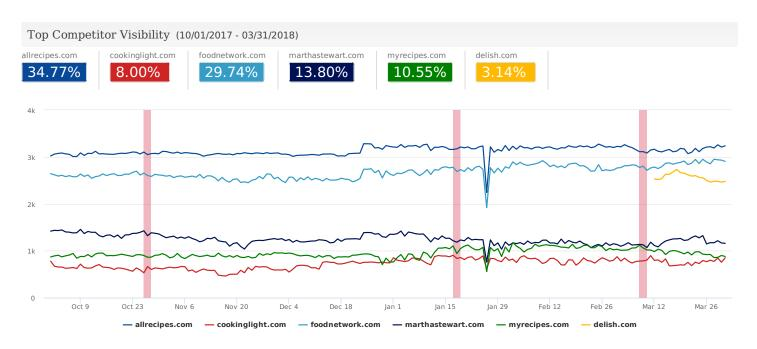


Widgets > Performance Summary (01/01/2018 - 03/31/2018) PERFORMANCE SUMMARY: ALLRECIPES.COM Visibility Traffic Rank Distribution 100 Rank 4-10 Rank 1-3 Rank 11-20 Rank 21-50 SE Total G 🔳 40 2k 40 39 0 Jan '18 Feb '18 Mar '18

Keyword Rankings by Search	Engine (03/	31/2018)								
allrecipes.com										
Keyword	Google Mobile	C _p ■	G ■ Google USA	G 🗏	Google (Global)	G□	Best Rank	Avg. Rank	PPC	Vol
appetizer ideas	6 ▲2	ā⊡≙	6 🗚	_	6 🗚 2	≙	6	6	Low	12,100
best apple pie recipe	2	≙	2	≙⊠★	2	≙⊠★	2	2	Low	14,800
best chocolate chip cookies recipe	1	≙	1	?≘७★	1	?≙△★	1	1	Low	1,300
bread recipes	2 🛦 5		1 🗚		1 11		1	1	Low	90,500
chicken recipes	7 ▼1	_	1	_	1	_	1	3	Medium	673,000
chinese food recipes	3 ▲6	<u></u> ?≙	2	≘ &	2 ▼1	≘ ₽	2	2	Low	22,200
chocolate cake recipe	3 ▲3	品簡品図★	3 🐴	≙⊠★	3 🗚	≙⊠★	3	3	Low	301,000
cookie recipes	1 11	.	1	_	1		1	1	Low	165,000
crock pot recipes	2 ▲6	≞ ≙	7 ▼ 3	<u></u>	7 ▼ 3	<u></u>	2	5	Low	301,000
desert recipes	11 ▼ 10	≞ ≙	1	ಎ ⊗	1	<u></u>	1	4	Low	4,400
dessert recipes	1	<u>.</u>	1	<u>Ω</u> ⊗	1	£₽	1	1	Low	165,000
easy salads	10 42	.≛.≙	4 📤 2	<u></u>	4 🗚	_	4	6	Low	2,900
french food recipes	4	ā⊡≙	5 ▼ 1	? 🕰	5 ▼ 1	? 🖴	4	5	Low	4,400

grandma's banana nut bread	2	å⊞≙⊠★Ø	2	≙≌★	2	≙⊠★	2	2	Low	40
grandma's brownies	5 ▼ 1	ā⊞≙⊠★	5 ▼ 1	≙⊑★	5 ▼ 1	≙⊠★	5	5	Low	170
grandma's favorite comfort food recipes	1	?	1	?	1	?	1	1	Low	0
healthy recipes	1 11	<u></u>	1	<u></u>	1	<u></u>	1	1	Medium	246,000
how to make apple pie	4	品⊞≙⊠★	4	≙≌★	4	?≙≌★	4	4	Low	22,200
italian food recipes	1	<u></u>	1	? 🖴 🔗	1	? 🖺 🔗	1	1	Low	8,100
japanese food recipes	10 ▼9	<u></u>	1	? □	1	? □	1	4	Low	6,600
lunch recipes	2 ▼1	<u></u>	1	<u></u>	1	<u></u>	1	1	Low	33,100
mexican food recipes	4 ▼1	≛ ⊡ 	2	<u></u>	3 ▼1	<u></u>	2	3	Low	18,100
new years eve recipes	1	<u></u>	7 ▼ 4	<u></u>	5 ▼ 2	<u></u>	1	4	Low	880
pasta recipes	6 ▼1	<u></u>	3 42	<u></u>	3 ▲2	<u></u>	3	4	Low	201,000
recipes for kids	5 ▼ 2	<u></u>	4	<u></u>	4 🗚	<u></u>	4	4	Medium	40,500
salad ideas	4	<u></u>	4 ▼2	<u></u>	4 ▼ 2	<u></u>	4	4	Low	14,800
salad recipes	11 ▼9		1 🗚	₽®	1 1	<u>≘</u> ⊗	1	4	Low	165,000
seafood recipes	1	<u></u>	1	ಎ ಡಿ	1	_	1	1	Low	22,200
slow cooker recipes	3	<u></u>	2	? □	1 1	? □	1	2	Low	301,000
soup recipes	3 🐴	<u></u>	1	_ €	1	≘ &	1	2	Low	165,000
stew recipes	2 🗚 1	<u></u>	3	≙⊑★	2 🗚	≙⊠★	2	2	Low	22,200
vegetarian lunch ideas	62 ▼ 27	≛0	57 ▼ 33	<u> </u>	57 ▼ 32	<u></u>	57	59	Low	4,400
vegetarian recipes	1 410	<u></u>	1	≘ €	1	≙ €	1	1	Low	165,000
what to make for breakfast	10 47	A	17	<u></u>	14 ▼ 4	<u></u>	10	14	Low	3,600
what to make for dinner	15 ▼4		11	<u></u>	13 ▼ 2	<u></u>	11	13	Low	27,100
what to make for lunch	8 🕶 1	≛ ⊡≏	10 ▼3	<u></u>	8 ▼ 1	<u></u>	8	9	Low	2,400

COMPETITOR ANALYSIS



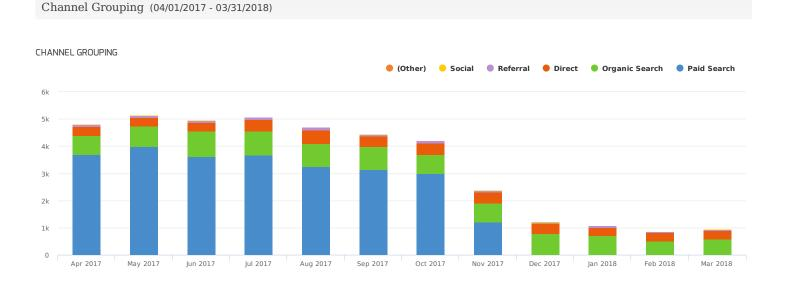
Competitor Website Rank Distribution (30 days) (03/31/2018) Google Mobile (google.com) (total of 41 keywords) SE URL Rank 4-10 Rank 11-20 Rank 21-50 Rank 50+ Visibility Score P DBL allrecipes.com 10 1,039 11,776,821 23,530,243 🎒 📕 foodnetwork.com 868 1,081,831 30,053,470 💣 📕 delish.com 169,276 1,237,432 766 marthastewart.com 340 358,065 16,550,949 cookinglight.com 293 87,205 1,734,477 myrecipes.com 260 403,494 4,464,788

Rank > Competitor Rank Comparison (03/31/2018)

Google Mobile (google.com)							
Keyword	Vol.	allrecipes.com	cookinglight.com	delish.com	foodnetwork.com	marthastewart.com	myrecipes.com
appetizer ideas	12,100	6	2	7	1	12	5
best apple pie recipe	14,800	2	56	34	7	17	29
best chocolate chip cookies recipe	1,300	1	-	37	19	13	27
bread recipes	90,500	2	65	32	11	46	57
chicken recipes	673,000	7	38	2	11	50	13
chinese food recipes	22,200	3	47	1	4	-	72
chocolate cake recipe	301,000	3	-	23	8	30	46
cookie recipes	165,000	1	-	4	7	10	38
crock pot recipes	301,000	2	-	5	3	-	7
desert recipes	4,400	11	84	12	14	16	-
dessert recipes	165,000	1	88	2	4	6	-
easy salads	2,900	10	25	4	1	107	9
french food recipes	4,400	4	84	3	6	21	-
healthy recipes	246,000	1	15	5	3	46	12
how to make apple pie	22,200	4	18	25	3	6	34
italian food recipes	8,100	1	43	11	7	94	50
japanese food recipes	6,600	10	86	12	25	-	50
lunch recipes	33,100	2	42	15	8	11	-
mexican food recipes	18,100	4	43	3	2	99	82
pasta recipes	201,000	6	1	11	12	38	25
recipes for kids	40,500	5	9	1	2	46	16
salad ideas	14,800	4	72	1	3	10	30
salad recipes	165,000	11	8	15	12	16	7
seafood recipes	22,200	1	13	8	19	22	-
slow cooker recipes	301,000	3	86	12	11	17	18
soup recipes	165,000	3	11	16	2	5	18
stew recipes	22,200	2	39	14	4	30	12
vegetarian lunch ideas	4,400	62	58	65	56	22	-
vegetarian recipes	165,000	1	2	59	3	66	61
what to make for breakfast	3,600	10	78	30	1	60	41
what to make for dinner	27,100	15	7	2	1	77	-
what to make for lunch	2,400	8	14	3	11	93	-

SEARCH TRAFFIC ANALYSIS

☑ Traffic Overview (03/01/2018 - 03/31/2018) Mar 01, 2018 - Mar 31, 2018 60 20 Mar 10 Mar 12 Mar 22 ☑ Traffic Overview Page Views Sessions Users New vs Returning 780 946 2,079 Pages/Session Avg. Time on Site Bounce Rate 2.20 71.14% 0:02:06 New Users 80.34% Returning Visitor New Visitor



SOCIAL ANALYTICS

Facebook Insights (03/01/2018 - 03/31/2018)

f PERFORMANCE

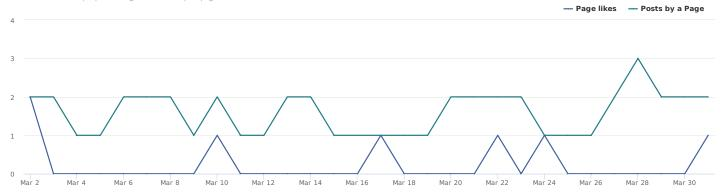
Page Fans Page Impressions Post Impressions Total Reach Post Reach 1,894 1,634 1,553 836 877

ENGAGEMENT

Page Stories Post Clicks Unlikes People Engaged New Likes 89 66 94 7 6

PEOPLE TALKING ABOUT THIS

The number of people sharing stories about your page.



TOTAL REACH

The number of people who were served any activity from your Page including your posts, posts to your Page by other people, Page like ads, mentions and checkins.



Twitter Analytics (03/01/2018 - 03/31/2018)

LIFETIME TOTALS

Followers Following Favorites Tweets Lists 25,907 21,310 522 4,048 545

ACCOUNT PERFORMANCE Mar 01, 2018 - Mar 31, 2018

Tweets Retweets Replies Favorites Gained Retweets Gained 80 0 3 160 81

MENTIONS PERFORMANCE Mar 01, 2018 - Mar 31, 2018

Mar 2

Mar 4

Mar 6

Mar 8

Mar 10

Mar 12

Mar 14

0

Mentions Mention Replies Retweets Gained Mentions Reach Replies Reach Favorites Gained 13 8 175,843 46,800 34

POSTS & MENTIONS Total Mentions Posts 5 2.5

Mar 16

Mar 18

Mar 20

Mar 22

Mar 24

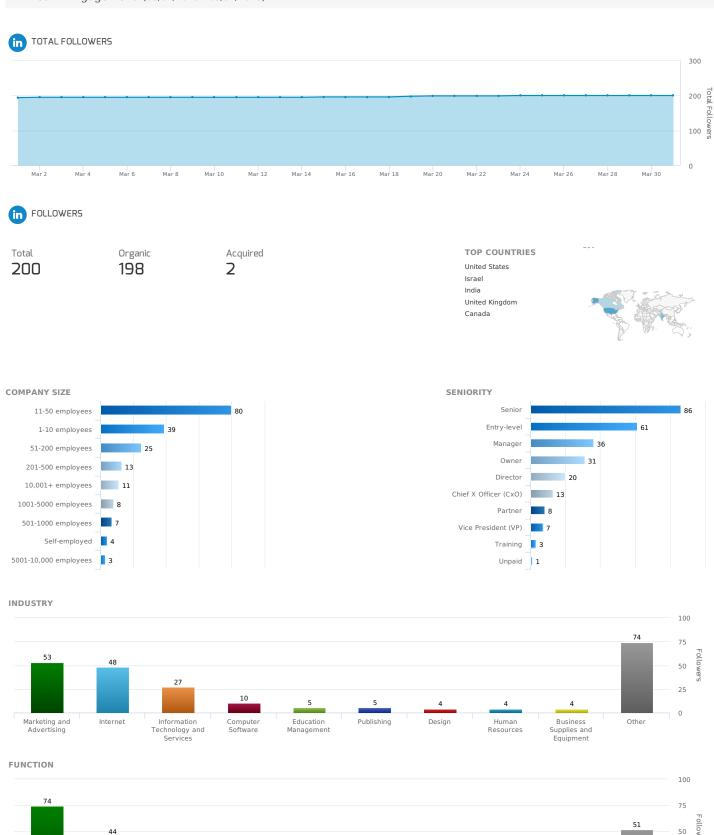
Mar 26

Mar 28

Mar 30



LinkedIn Engagement (03/01/2018 - 03/31/2018)



30

Business

Development

27

Sales

23

Media &

Communications

20

Consulting

12

Operations

25

Other

Education

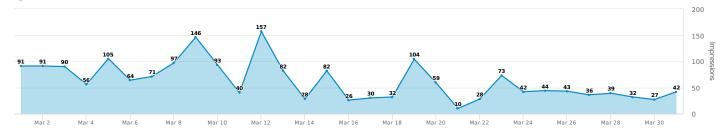
Marketing

Information

Technology

Entrepreneurship

in REACH



YouTube Channel Analytics (03/01/2018 - 03/31/2018)



Views Minutes Watched 495

DEMOGRAPHICS

TOP GEOGRAPHIES
United States
India
Israel
United Kingdom
Philippines

GENDER

Male - N/A
Female - N/A

DISCOVERY

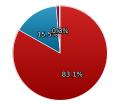


YouTube watch pageEmbedded player on other

websites

YouTube channel page

Other

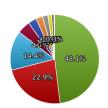


TOP TRAFFIC SOURCES

External website
 YouTube search
 YouTube suggested video
 YouTube channel page
 Unknown - direct
 YouTube Guide
 YouTube - other

YouTube playlistsEND_SCREEN

YouTube playlist page



GET STARTED...

If you're not already using Rank Ranger, we encourage you to register for the 30-day free trial to experience the full benefits of our software.

Rank Ranger is the SEO and marketing software as a service (SaaS) platform designed for agencies, and affordable to any size digital marketing firm or in-house professional.

Fully personalized 100% white label reporting options include a brandable drag-and-drop marketing dashboard that can be customized to match any site's design, as well as single sign-on client dashboards, use of custom URLs, and automated scheduling of branded PDF reports.

Rank Ranger's comprehensive online marketing platform tracks and monitors organic, local, mobile, app and video rank on hundreds of search engines, validates and monitors backlink data, and includes integration of marketing metrics from a wide variety of third party software and services, with more coming soon.

- Adobe Analytics
- Ahrefs Backlinks
- · AWeber Email Marketing
- Bing Ads
- Bing Webmaster Tools
- CallRail Call Performance Metrics
- Call Tracking Metrics
 Canada at Fractions
- Constant Contact Email Marketing
- DeepCrawl Site Audit
- Facebook Insights, Page & Ad Analytics
- Google Analytics
- Google Drive
- Google Search Console (Webmaster Tools)
- IBM Coremetrics Digital Analytics
- Instagram Analytics
- LinkedIn Analytics
- MailChimp Email Marketing
- Twilio Call & SMS Tracking
- Twitter Analytics
- Yext Statistics: Yext, Facebook, Foursquare, Google My Business & Yelp
- YouTube Analytics
- Zapier